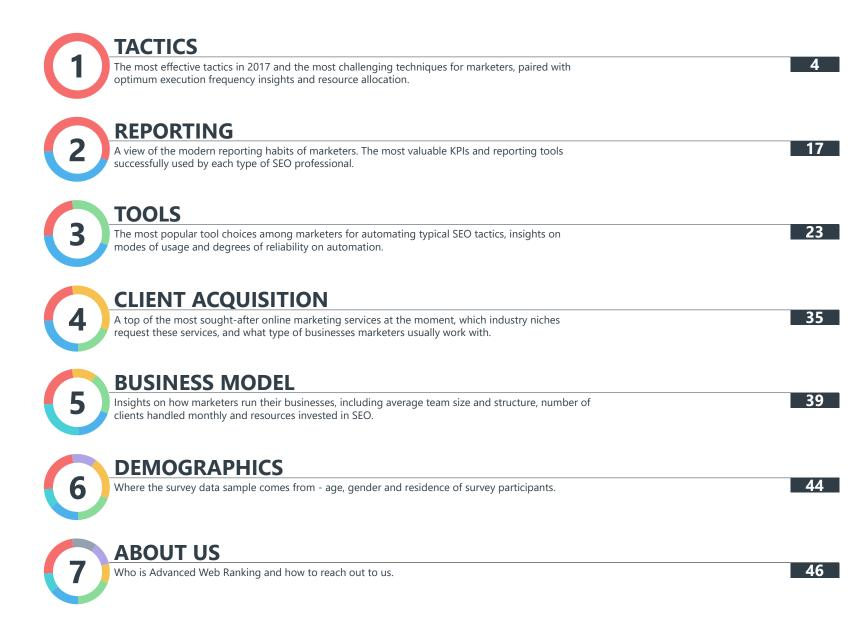


# SEO Stats Report 2017

# **SEO Stats Report 2017**





#### **Foreword**

Welcome to the 2017 SEO industry report from Advanced Web Ranking. We're very excited to bring you fresh industry insights that will help make 2017 a successful year for you and your company.

This report was born out of the idea that marketing is a dish best served with a side of hot data. There seem to be few data reports focusing on SEO, so the survey we sent out to thousands of marketers from around the world mainly targeted this niche of marketing. Out of the 1200+ that replied and took the survey, we've gathered what we think is a quite comprehensive view of the state of SEO today, both as part of the marketing industry and as a practice.

The audience we reached out to was diverse on various accounts, so where possible, the data has been sliced by the type of organization that the marketers operate in (agency, in-house department, freelance/consultant). This should make it easier for you to pinpoint trends in your own category, get a sense of what your direct peers are doing and, more importantly, how it's been working out for them so far. Comparisons with other categories might also yield interesting and useful tips.

While there are similarities between organizations, some of the differences paint a telling story on the variety of approaches marketers have to SEO depending on the size of their team, their budgets and resources.

We hope this eBook will be inspiring for you, and for those you choose to share it with.

Happy reading!

The Advanced Web Ranking Team

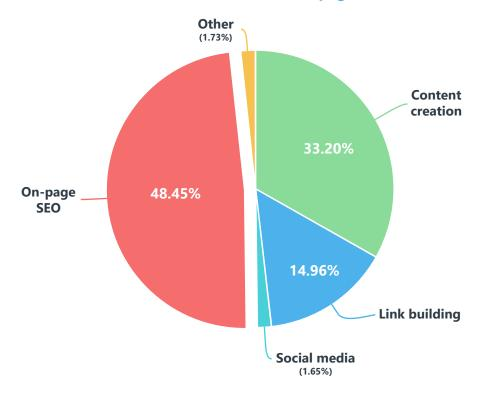


# **TACTICS**



# Which is the most effective SEO tactic you use?

#### In 2017, on-page SEO is still considered to be the most effective SEO tactic



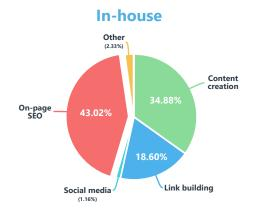
Almost half the marketers surveyed (48.45%) say on-page SEO has been the most effective tactic they used in the past year.

Content creation follows closely with 33.20% of votes, while social media sits at the bottom of the list, being considered effective by a mere 1.65% of those surveyed.

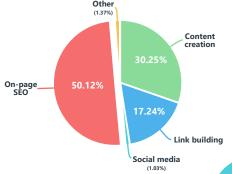
When slicing the results by respondent type, in-house (18.6%) and freelance (17.24%) SEOs seem to extract more value out of link building tactics than their agency counterparts (11.95%).

However, the top three most effective SEO tactics remain constant globally and by type.





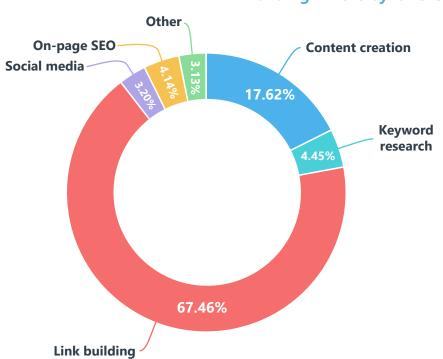
# **Freelance / Consultant** Other





## Which SEO tactic is the most difficult to perform?

#### **Building links is by far the most demanding tactic for SEOs**

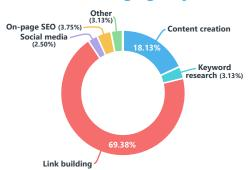


Whether they freelance, work in a marketing agency, or do SEO in-house, the majority of respondents (about 67%) agree that link building still is the most difficult tactic to perform.

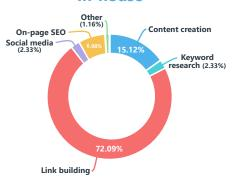
The second most difficult tactic, though in a much smaller percentage, is content creation (17.62% globally). Only 1 in 6 respondents rated content creation as being troublesome.

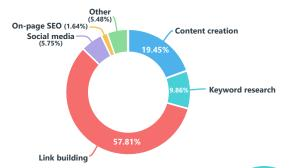
Keyword research, on-page SEO and social media were rated as difficult by a very small percentage of respondents. Further data reveals (*see next page*) these are also tactics that most marketers don't outsource; they're easier to handle internally, and results are probably often satisfactory.

#### **Marketing agency**



#### In-house



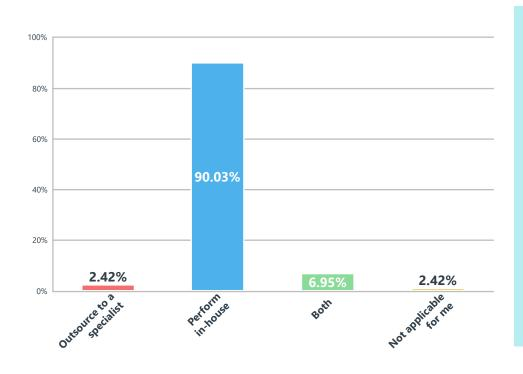






# How do you execute on-page SEO?

#### Most marketers have expertise in on-page SEO

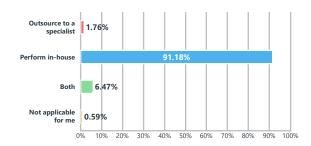


On-page SEO is one of the tactics with the highest likelihood to be performed exclusively in-house, as 90.03% of respondent votes point out.

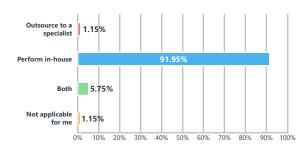
The category of survey respondents who outsource on-page SEO (totally or to a certain extent) the most are freelancers (14.87%), while in-house SEOs outsource the least on-page work (6.9%).

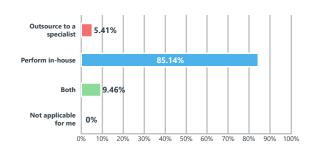
It's also worth noting that very few of those participating in the survey found this question to be irrelevant for them (0.6%), indicating that on-page SEO is also one of the most popular tasks among marketers, as compared to the other tactics we asked about (link building, content creation and social media).

#### **Marketing agency**



#### In-house



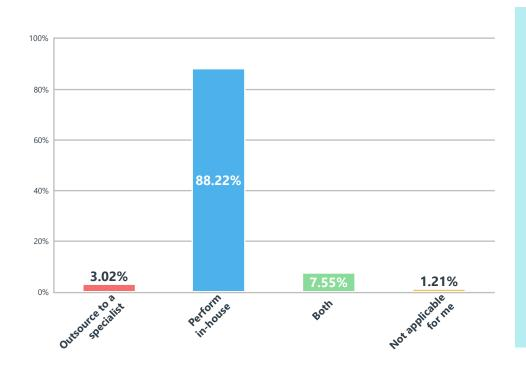






# How do you execute keyword research?

#### 1 in 10 marketers outsources keyword research to some extent

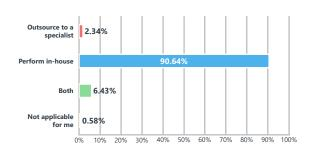


Our survey shows that following on-page SEO, keyword research is the second least outsourced tactic - on average, only 10.57% of professionals contract external help for researching new terms.

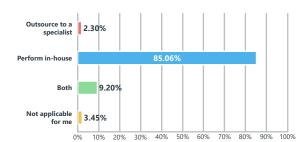
Just as with on-page SEO, freelancers are the respondent category outsourcing keyword research the most (13.7%).

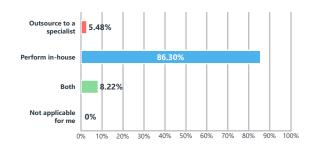
As further data will show, the trend remains the same for freelancers in regard to the rest of the tactics we covered - they are outsourcing the most work to other professionals (they usually specialize in 1-2 tactics, and also lack the time to handle all aspects of SEO).

#### **Marketing agency**



#### In-house

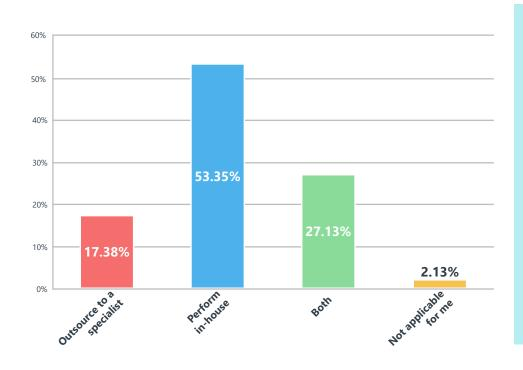






# How do you execute content creation?

#### More than 40% of marketers seek outsourcing for content creation



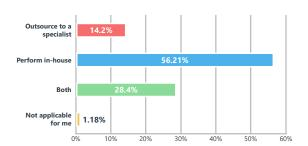
While slightly more than half our survey respondents generate their content through internal resources only (53.35%), a considerable amount of people seek external help for their content creation needs (44.51%).

Content creation came out as the most outsourced tactic in our survey, a very likely result for one of the most challenging tasks (see page 6).

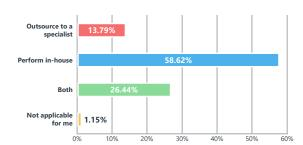
The result is similar for all respondent types - 42.6% of agencies, 40.23% of in-house SEOs and 54.17% of freelancers appear to seek some amount of external help for producing content.

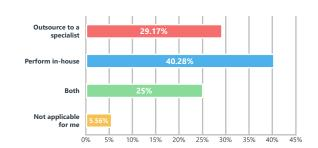
The number of professionals who completely outsource their content creation needs is, thus, lower - only 14.2% of agencies, 13.79% of in-house SEOs and 29.17% of freelancers.

#### **Marketing agency**



#### In-house

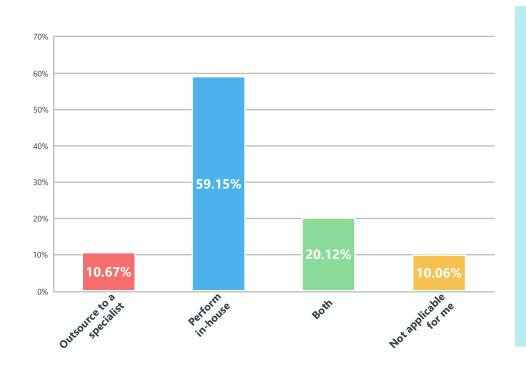






# How do you execute link building?

#### Most marketers have some expertise in link building

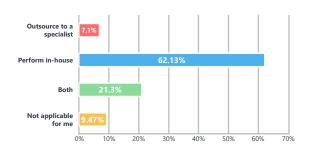


Although rated as the most difficult to perform, link building is not as outsourced as content creation - only 7.1% of agencies, 13.79% of in-house SEOs and 15.28% of freelancers are building links exclusively through external resources.

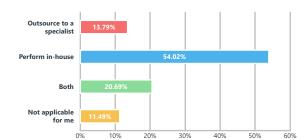
While another sizable number of marketers participating in the survey also reported to partially outsource their link building tasks (20.12%), when adding up the numbers, it seems that the great majority have, at least partially, expertise in building links - 83.43% of agencies, 74.71% of in-house SEOs and 75% of freelancers.

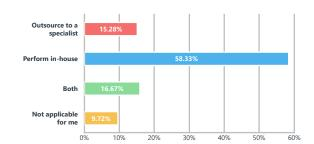
On average, approximately 10% of survey respondents say they are not performing link building at all.

#### **Marketing agency**



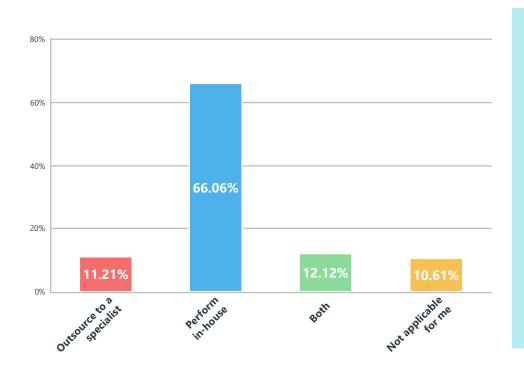
#### In-house





# How do you execute social media?

#### 10% of agencies are not responsible for social media management



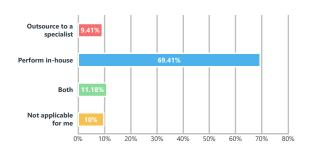
After on-page SEO and keyword research, social media also seems to be handled internally by a fair number of marketers.

It is, however, represented by a very distinctive behaviour among the three types of survey respondents. While the majority of in-house SEOs (80.46%) prefer to handle this task exclusively internally, nearly half of freelancers (42.47%) outsource social media to some extent.

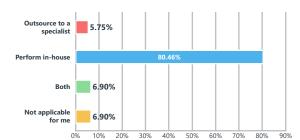
Most agency marketers (69.41%) also say they entirely manage social media in-house.

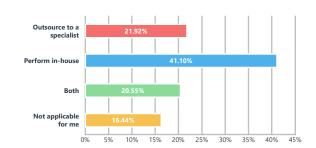
On the whole, survey respondents seem to prefer performing main SEO tasks using internal resources rather than outsource them, regardless of their profile type (part of a marketing agency, freelance, in-house SEO).

#### **Marketing agency**



#### **In-house**



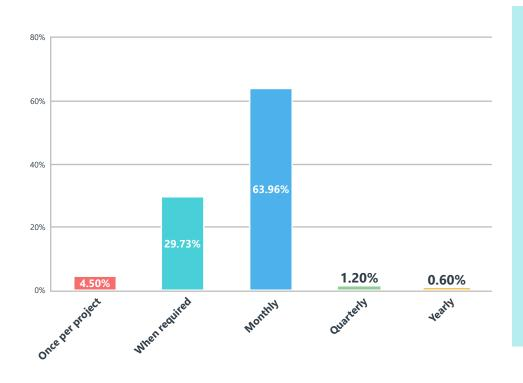






# How often do you perform visitor tracking?

#### 1 in 3 professionals performs visitor tracking sporadically

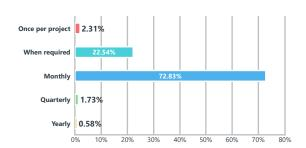


Our results point out that while the majority of marketers (63.96%) have added visitor tracking to their monthly schedule, the other third of survey participants perform the task sporadically - either only one time for each project (4.5%), or when necessary (29.73%).

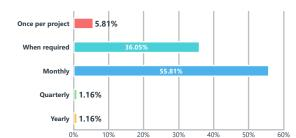
Agency marketers seem to be the most devoted to a monthly tracking of visitor onsite behavior (72.83%).

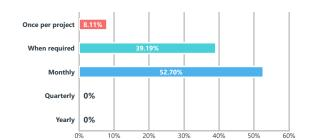
Although most freelancers and in-house SEOs track their visitors monthly as well, there is still a considerable part who opt for occasional tracking - 41.86% of in-house marketers and 47.3% of freelancers monitor website visits once per project, or when required.

#### **Marketing agency**



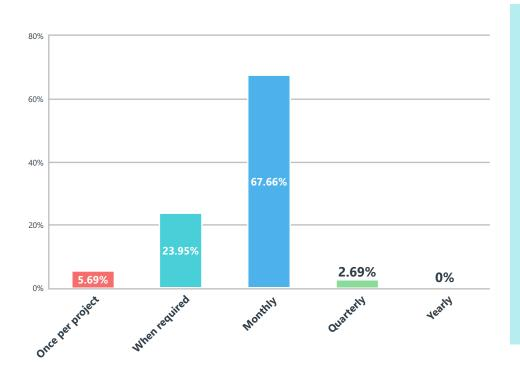
#### In-house





# How often do you perform rank tracking?

#### Rank tracking is a monthly routine in more than 75% of marketing agencies

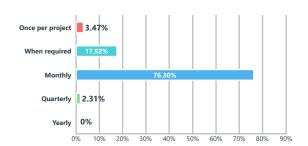


Just like visitor tracking, monitoring rankings is part of most marketers' monthly schedule (67.66%), regardless of the type of work they do - agency, in-house or freelance.

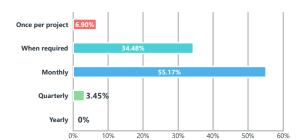
However, it's worth mentioning that marketers working in-house, who may also have the least strict reporting needs, opt for monthly rank tracking less (only 55.17%) than the other two categories (76.3% of agencies and 62.16% of freelancers).

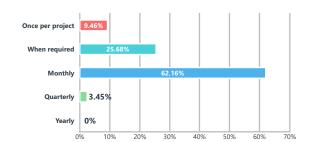
While the majority of SEOs monitor rankings monthly, a considerable number of professionals treat this task lightly, checking their SE position only when needed - 17.92% of agencies, 34.48% of in-house SEOs and 25.68% of freelancers.

#### **Marketing agency**



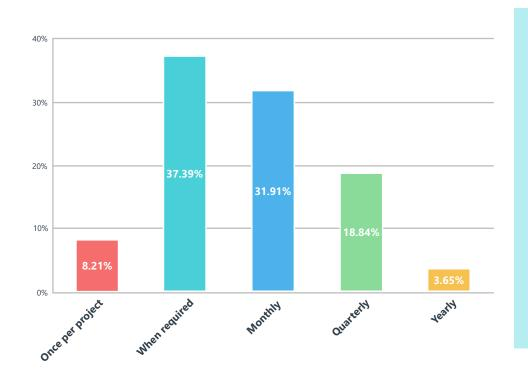
#### In-house





# How often do you perform link analysis?

#### Half of those surveyed don't have a link analysis routine in place



According to our survey, link analysis is yet to be part of the monthly routine for many SEO professionals.

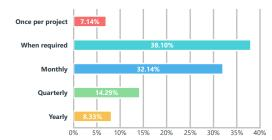
On average, 45.6% of marketers analyze their links when needed (response options "Once per project" or "When required"), while 54.4% perform this process periodically ("Monthly", "Quarterly" or "Yearly").

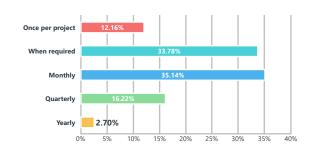
The trend stays fairly consistent when you carve the data by respondent type, with all three categories being equally inclined toward recurring and occasional link analysis.

#### **Marketing agency**



#### In-house

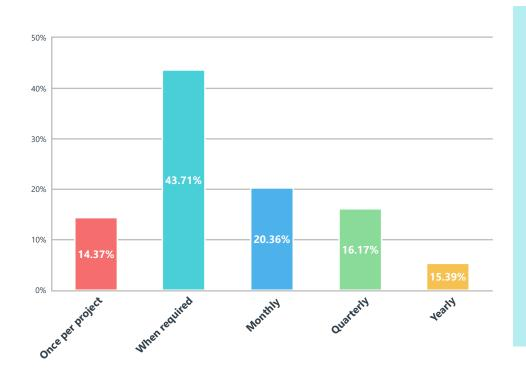






# How often do you perform technical auditing?

#### On average, 14% of marketers run technical audits only once per project

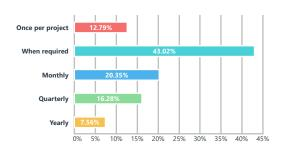


Technical audits seem to be performed by most SEOs (43.71%) whenever required, without a predefined time frequency. Moreover, a surprising 12.79% of agency marketers, 13.79% of in-house SEOs and 18.67% of freelancers run audits once per project.

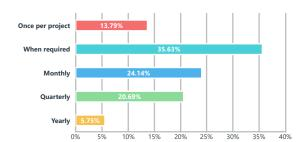
Only 26.67% of freelancers claimed to perform technical audits periodically for their projects (monthly, quarterly or yearly), possibly due to shorter contract periods with their clients.

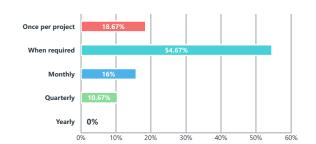
In contrast, in-house specialists (50.58%) and agency marketers (44.19%) perform website audits regularly, twice more than their freelance counterparts.

#### **Marketing agency**



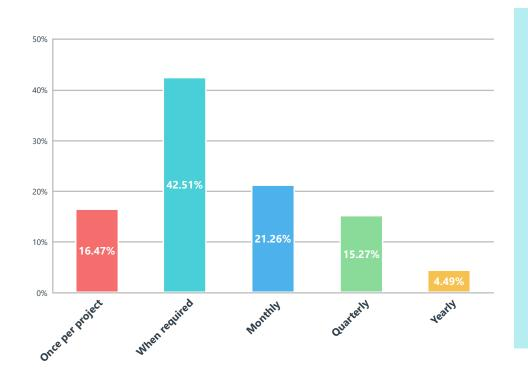
#### In-house





# How often do you perform keyword research?

#### 1 in 4 freelancers research keywords only once per project



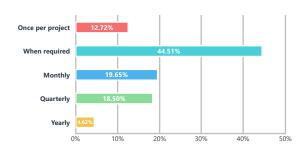
Keyword research is also one of the processes most marketers perform occasionally or at greater intervals of time - on average, only 36.53% regularly research their keywords monthly or quarterly.

The respondent category with the lowest tendency toward regular keyword research are freelancers - only 33.78% of them perform the task monthly, quarterly or yearly.

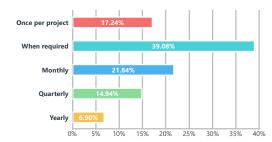
At the same time, a slightly larger number of agency marketers (42.77%) and in-house SEOs (43.68%) report to be committed to recurring, systematic keyword research.

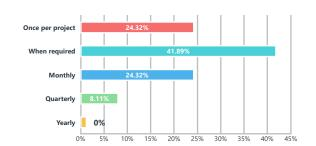
Keyword research seems to be performed just once per project by a much larger number of respondents than technical auditing, link analysis, and the other processes listed in the survey.

#### **Marketing agency**




#### In-house





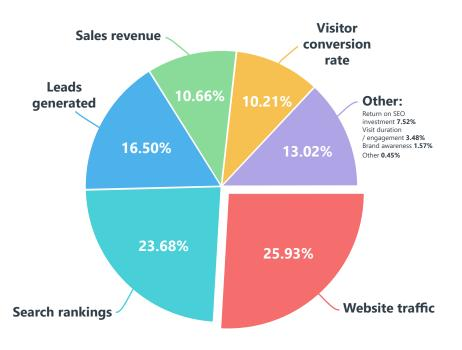


# REPORTING



#### Which are the most valuable KPIs you use for reporting SEO performance?

#### **Different audience, slightly different KPIs**

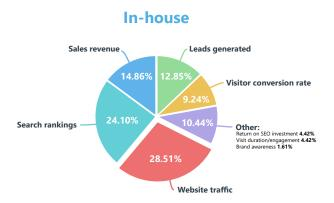


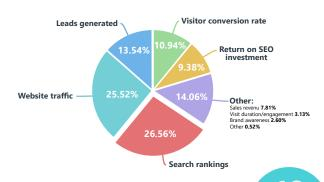
Overall, website traffic was quoted as the most valuable KPI in measuring SEO performance (25.93%), followed closely by search rankings (23.68%) and leads generated (16.50%).

However, things are somewhat different when results are sliced by respondent category. Agencies reflect the global top three, whereas in-house departments see website traffic (28.51%), search rankings (14.1%) and sales revenue (14.86%) as the most important KPIs. Freelancers are most interested in tracking search rankings (26.56%), website traffic (25.52%) and leads generated (13.54%).

Visitor conversion rate also seems to be an important KPI, say 10% of respondents across the board.





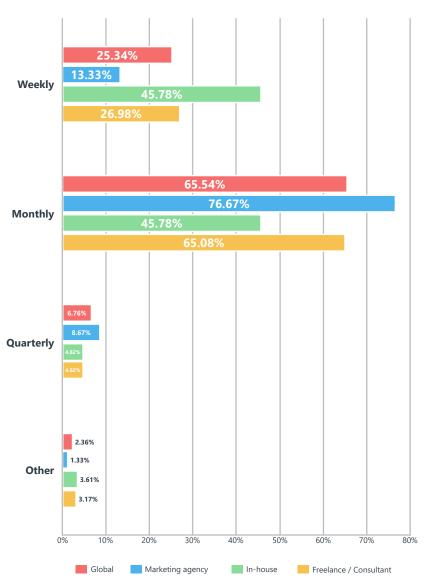






# How often do you report progress, on average?

#### Monthly reporting keeps customers happy



Most clients of SEO services seem to be happy with monthly progress reporting, whether they hire an agency or freelancers - 76.67% of marketers working in an agency report their performance on a monthly basis, and so do 65.08% of freelance professionals.

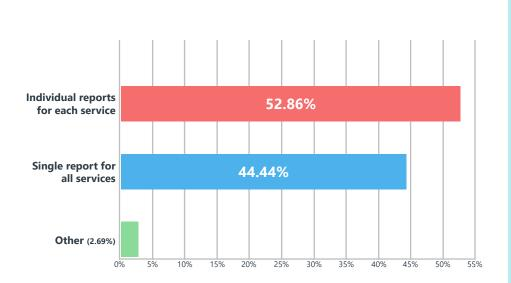
A more granular, weekly SEO monitoring is requested occasionally to agencies - only 13.33% of professionals working in an agency say they report on a weekly basis -, while almost 1 in 3 freelancers is asked for weekly reporting (26.98%).

Many more in-house marketers report on a weekly basis - 45.78% of respondents in this category chose weekly as their usual frequency for reporting.

However, an equal percentage opted for monthly reporting, which most likely means they do both, in perhaps more or less formal ways (status updates, meetings with supervisors and executives).

## How do you showcase progress?

#### Individual service reporting is the most common approach



Over half of those surveyed reported they prefer to put together individual reports for their services when showcasing progress to clients. 52.86% of all respondents practice individual reporting, while 44.44% use a single report for all services they provide per project.

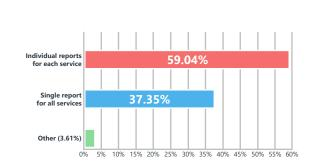
The difference is not all that significant, and slicing the data by respondent type reveals why. Agency marketers use individual reporting in a proportion of 52.67%, in-house teams in proportion of 59.04%, whereas only 45.31% of freelancers do.

These rather small, but still quite notable differences may be explained by the fact that agencies can have several teams, each specialized on a certain kind of service, whereas freelancers, who work alone or in small, versatile groups, have fewer resources and time, thus preferring to report on everything in one go.

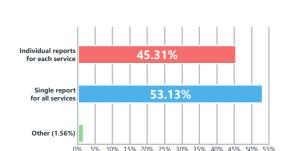
Overall, it seems that clients prefer individual reports.

# Individual reports for each service Single report for all services Other (2.67%)

0% 5% 10% 15% 20% 25% 30% 35% 40% 45% 50% 55%



In-house

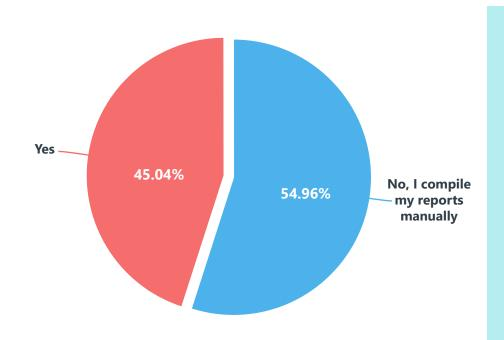






# Do you use any tools for report automation?

#### **Agency marketers and freelancers report differently**

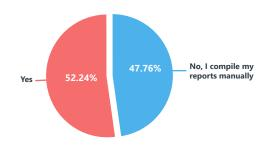


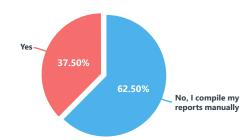
There is still quite a large number of marketers who compile their reports manually. Overall, our survey respondents seem to prefer manual reporting (54.96%).

However, the numbers are slightly weighted by freelancers, most of whom do manual reporting (62.50%). This high percentage is to be expected with freelancers, who often dispose of smaller tool budgets, or who prefer to report manually simply because they needn't compile data on too many services at once.

As for agency marketers, over half (52.24%) actually use report automation. But this is still a surprisingly low number, which has either to do with the fact that most marketers report progress individually, or with budget, and difficulty squeezing in reporting tools on that budget.

#### **Marketing agency**

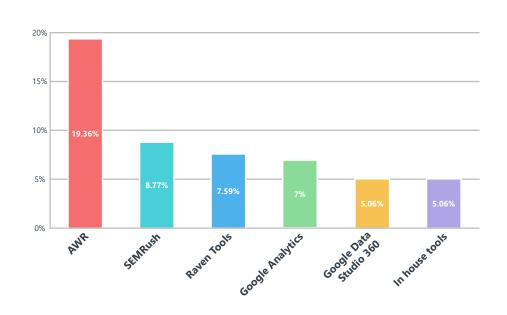






# Do you use any tools for report automation?

#### Agency marketers and freelancers use different tools for reporting



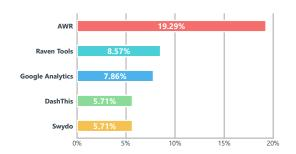
When asked about the tools they use (either paid or free), agency marketers and freelancers chose different tools for report automation.

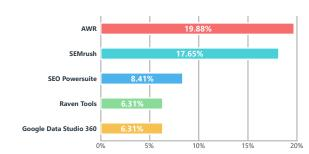
Since many of our users filled-out the survey, AWR was the top choice for both categories of respondents - agency marketers (19.29%) and freelancers (19.88%) - for report automation.

Other popular choices for agencies were Raven Tools (8.57%), Google Analytics (7.86%), DashThis (5.71%) and Swydo (5.71%).

Freelancers chose SEMRush (17.65%), SEO Powersuite (8.41%), Raven Tools (6.31%) and Google Data Studio (6.31%).

#### **Marketing agency**





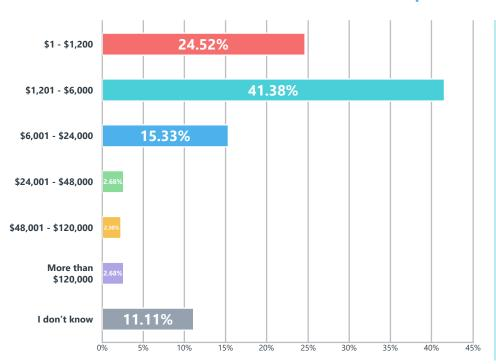


# TOOLS



#### What is your minimum annual tool budget?

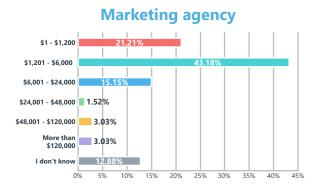
#### 1 in 4 marketers spends more than \$500/month on tools

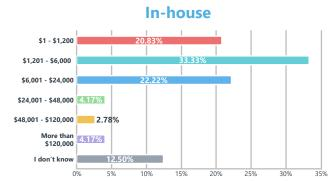


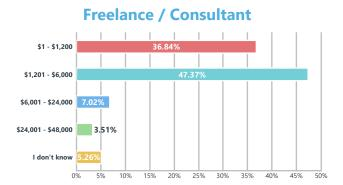
Most commonly, respondents said their minimum annual tool budget is between \$1,201 - \$6,000 (\$101 - \$500 / mo) - 41.38% of marketers selected this option.

Slicing the data by responder type, the trend is maintained. The biggest percentages of replies show these sums as representative for the budgets that agencies (43.18%), in-house teams (33.33%), and freelancers (47.37%) have access to.

On average, it seems that tool budgets for in-house teams are larger than those of agencies. 33.33% of in-house SEOs have monthly tool budgets over \$500, while only 22.73% of agencies and 10.53% of freelancers do.



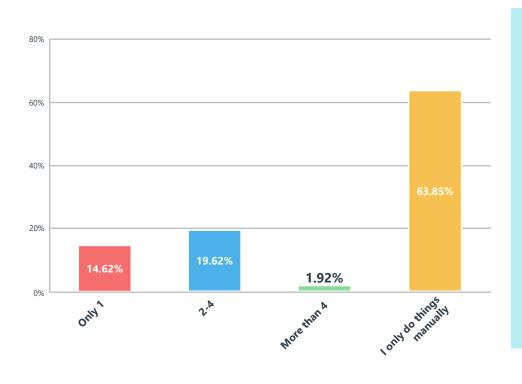






#### How many automation tools do you regularly use for executing content creation?

#### **Content creation is the least automated tactic**

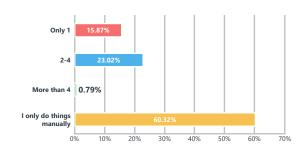


On average, the majority (63.85%) of survey participants do not use any automation tools for generating content.

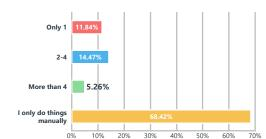
Out of those who do (36.16%), almost half use 2 to 4 automation tools (19.62% of total and 54.26% of those using tools), while the other half use only 1 tool (14.62% of total and 40.43% of those using tools).

The results are consistent across all types of marketers - agency, in-house and freelance.

#### **Marketing agency**



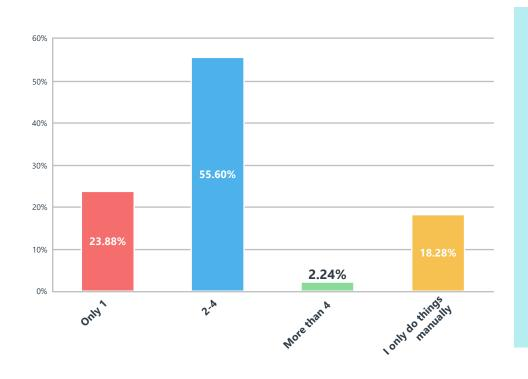
#### In-house





#### How many automation tools do you regularly use for executing keyword research?

#### Most marketers use 2-4 automation tools for keyword research

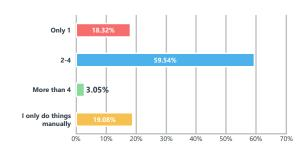


Keyword research is mostly automated - 81.72% of marketers use at least one tool, while a mere 18.28% say they research keywords only manually.

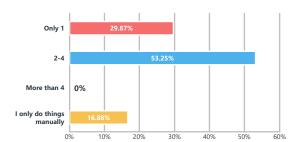
It seems that the majority of marketers (55.6%) use 2 to 4 tools for researching keywords, another important slice use a single tool in their kit (about one quarter - 23.88%), while very few regularly use more than 4 keyword research tools (2.24%).

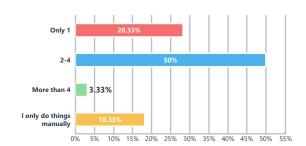
Although the differences between the three categories of respondents are small, it is worth highlighting that marketers working in agencies are researching keywords manually (19.08%) more than in-house SEOs (16.88%) and freelancers (18.33%).

#### **Marketing agency**



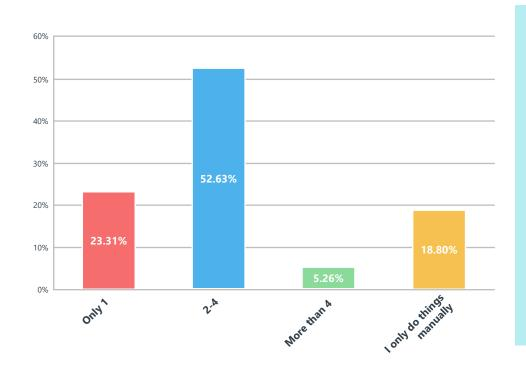
#### **In-house**





#### How many automation tools do you regularly use for executing link analysis?

#### More than 80% of marketers use at least one automation tool for link analysis



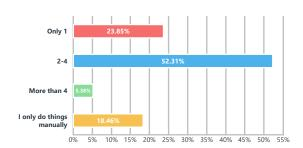
When it comes to link analysis, the stats are not that different from those on keyword research. An average of 18.8% marketers analyze their links manually, while the other 81.2% state they regularly use automation tools for this task.

The results on the number of tools marketers use for link analysis are similar:

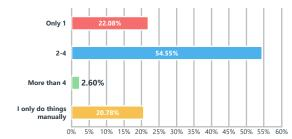
- A majority of 52.63% use 2 to 4 tools
- 23.31% use only 1 automation tool for link analysis
- Only 5.26% use more than 4 tools for this task

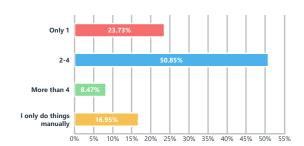
This time, however, in-house SEOs analyze links manually the most (20.78%), as opposed to agency marketers (18.46%) and freelancers (16.95%).

#### **Marketing agency**



#### In-house

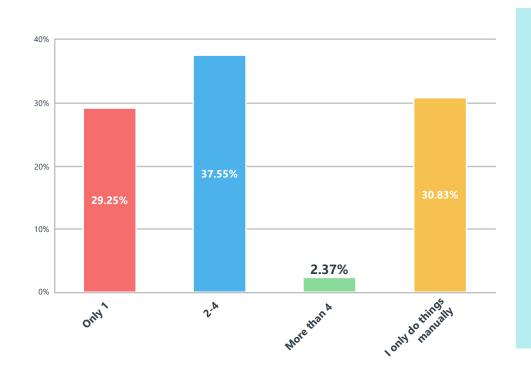






#### How many automation tools do you regularly use for executing social media?

#### 1 in 3 marketers doesn't automate social media

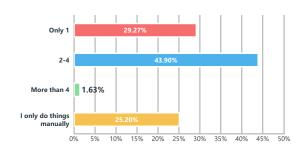


On average, about one third of all survey participants (30.83%) manage their social media presence without the help of any automation tools, 37.55% use 2 to 4 tools, 29.25% use only 1 tool and 2.37% use more than 4 tools for automating social media tactics.

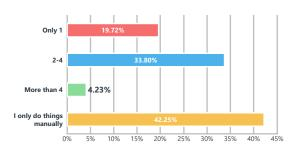
When slicing the data by respondent type however, new interesting facts surface. It seems that:

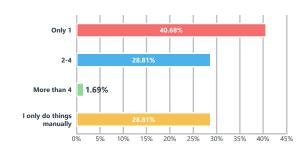
- In-house marketers are investing the least in social media automation tools, 42.25% of them dealing with this task manually
- Most freelancers use one automation tool for social media (40.68%)
- The majority of agencies rely on 2 to 4 social media automation tools (43.90%)

#### **Marketing agency**



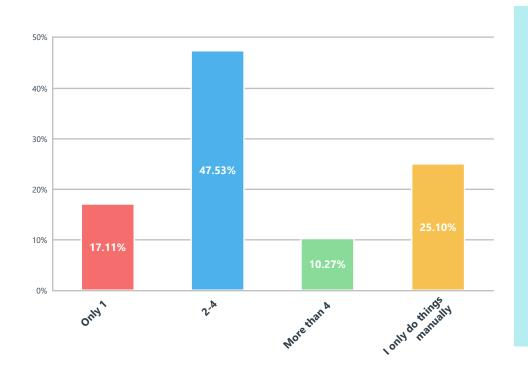
#### In-house





#### How many automation tools do you regularly use for executing on-page SEO?

#### Almost half of marketers use 2 to 4 automation tools for on-page SEO

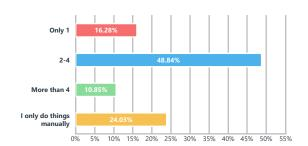


For on-page tactics, the number of marketers that handle the task strictly manually is a bit lower than in the case of social media, with only 1 in 4 marketers saying they use no automation tools for on-page SEO.

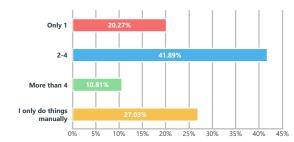
The majority of survey respondents (47.53%) said they use 2 to 4 tools for their on-page routine, while 17.11% use only 1 automation tool and 10.27% have more than 4 items in their on-page automation toolkit.

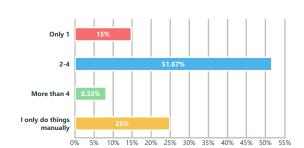
The results are consistent across all types of marketers participating in the survey (marketing agencies, in-house SEOs and freelancers).

#### **Marketing agency**



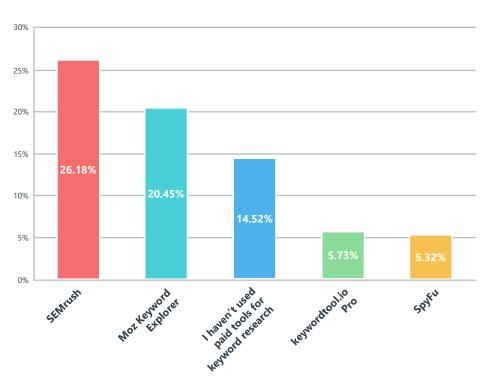
#### In-house





#### Which paid tools have you used for keyword research in the last 12 months?

#### On average, marketers use 1-2 paid tools for keyword research



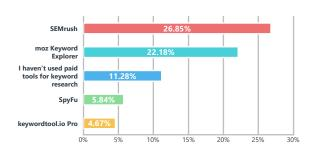
Only 14.55% of respondents haven't used a paid keyword research tool in the past 12 months. The overall top 3 keyword tools are as follows:

- SEMrush (26.23%)
- Moz Keyword Explorer (20.49%)
- keywordtool.io Pro (5.74%)

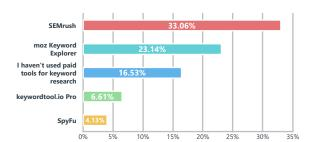
The only respondent category that didn't reflect this top is represented by marketers working in agencies, as their third choice is SpyFu (5.84%) instead of keywordtool.io Pro (4.67%).

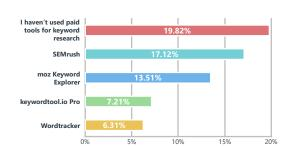
The average number of paid research tools used is between 1-2 (1.61).

#### **Marketing agency**



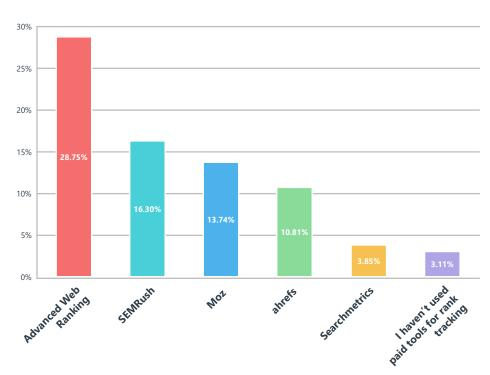
#### In-house





#### Which paid tools have you used for rank tracking in the last 12 months?

#### Only 3% of SEOs say they haven't used any paid rank tracking tools in the past year



Almost 98% SEOs are using a paid rank tracking service and the top 3 tools are as follows (stats might be a little biased since a lot of respondents are AWR customers):

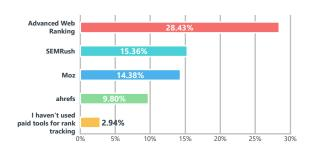
- Advanced Web Ranking (28.75%)
- SEMrush (16.30%)
- Moz (13.74%)

Interestingly, freelancers are the only category where the top 3 rank tracking tools is a bit different: ahrefs is used slightly more than Moz, and thus occupies the third spot (13.33% versus 12.22%).

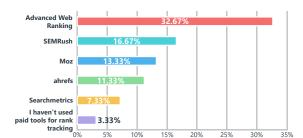
Generally, SEO professionals have used 2 ranking tools over a 12 month period.

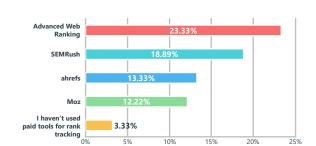
Only 3.11% of respondents haven't used any kind of paid tool for rank tracking in the past year.

#### **Marketing agency**



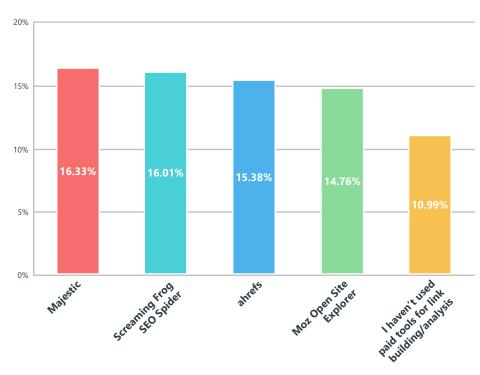
#### In-house





#### Which paid tools have you used for link building / analysis in the last 12 months?

#### 1 in 10 marketers doesn't invest in link building / analysis tools



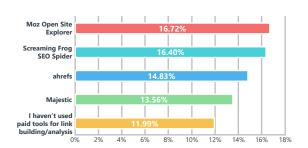
Surprisingly, Moz's Open Site Explorer doesn't make it into the link building / analysis top 3 paid tools of the global results. However, it remains agencies' most used link analysis service, counting 16.72% of respondents' choices. Here is the global top three:

- Majestic (16.33%)
- Screaming Frog SEO Spider (16.01%)
- Ahrefs (15.38%)

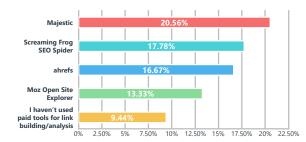
In most cases, respondents admitted they use on average about 2 paid link building analysis tools for a more complex and objective analysis. Globally, Moz's Open Site Explorer followed closely at 14.76% usage.

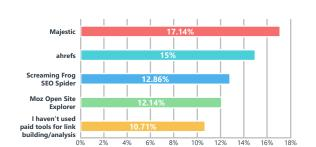
About 11% of those surveyed haven't used any paid tools in the last 12 months, the ratio being roughly the same across the three types of survey participants.

#### **Marketing agency**



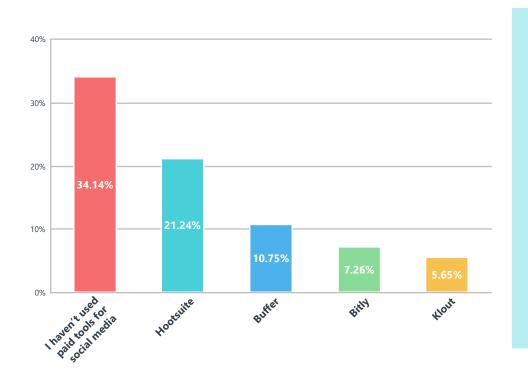
#### In-house





#### Which paid tools have you used for social media in the last 12 months?

#### Marketers' preferences for social media tools are diverse



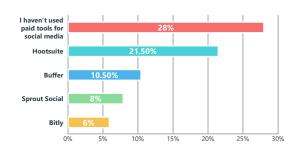
Of all industry-related services, paid social media tools are the least used by SEO professionals, as 34.14% of respondents claimed they don't invest at all in this area.

The overall top 3 tools used looks like this:

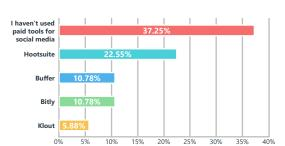
- Hootsuite (21.24%)
- Buffer (10.75%)
- Bitly (7.26%)

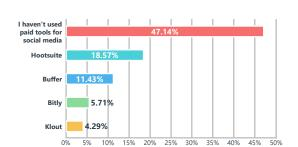
Slicing the data by user type, only the last option of the top three differs for agency SEOs. They rate Sprout Social (8.00%) instead of Bitly (6.00%) as their third favorite choice.

#### **Marketing agency**



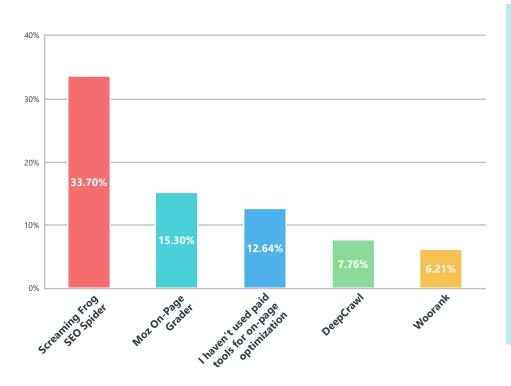
#### In-house





#### Which paid tools have you used for on-page SEO in the last 12 months?

#### On-page is important, and Screaming Frog SEO Spider seems to be the preferred tool



Here's how the top 3 for on-page paid tool usage is laid out according to the survey's results:

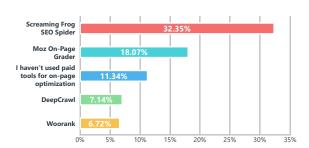
- Screaming Frog SEO Spider (33.70%)
- Moz On-Page Grader (15.30%)
- DeepCrawl (7.76%)

Approximately 13% of those surveyed haven't used any paid tool in the past year.

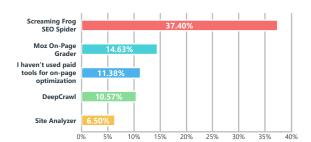
Results remain more or less consistent if the data is carved by responder type. However, in the freelance category, Moz On-Page Grader shares second place with Woorank (8.89%), and Alexa comes up on third place with 7.78% of votes.

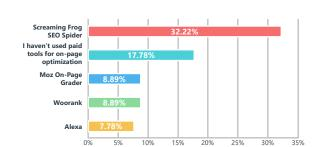
There is also a larger percentage of freelancers who don't use any paid tools for on-page (17.78%).

#### **Marketing agency**




#### In-house



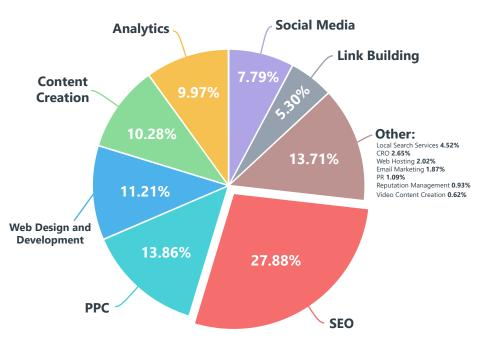


# CLIENT ACQUISITION



## Which services are most requested by your customers?

#### SEO and PPC are the most solicited marketing services



Overall, the top 3 services most requested by customers are as follows:

- SEO (27.88%)
- PPC (13.86%)
- Web Design and Development (11.21%)

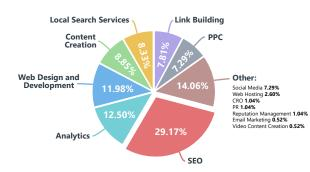
While agency results reflect the global stats, freelancers deal with more Analytics (12.50%) service requirements than PPC, thus ranking it as their second most common service provided.

Content creation is the fourth most requested service at 10.28%, globally.

Note: the audience we surveyed might have influenced the overall results, as 49.88% of the respondents are part of a marketing agency, while freelancers represent 19.41% of the survey's audience.

#### **Marketing agency**

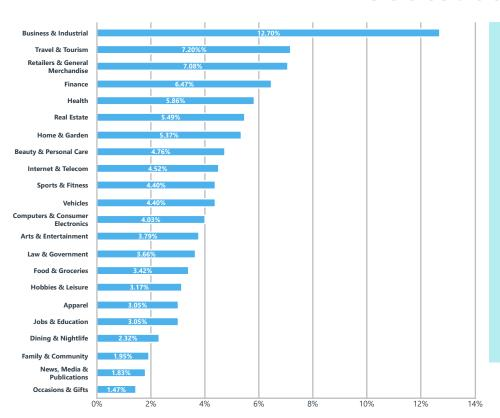






# What niches do you work with most often?

#### SEO is relevant for all industries



The great majority (83.77%) of respondents offering SEO services to their clients aren't specialized in a single niche. SEOs working in an agency or freelancing handle, on average, clients from 5 different industries.

The top 5 industries our respondents stated they work with most often are the following:

- Business & Industrial (12.70%)
- Travel & Tourism (7.20%)
- Retailers & General Merchandise (7.08%)
- Finance (6.47%)
- Health (5.86%)

#### **Top 5 industries/niches for agencies:**

- Business & Industrial (13.66%)
- Finance (7.92%)
- Retailers & General Merchandise (7.52%)
- Travel & Tourism (7.52%)
- Home & Garden (5.35%)

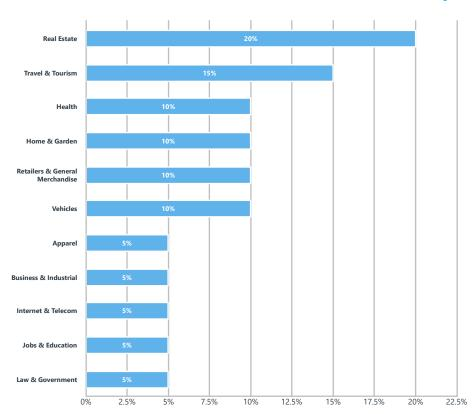
#### Top 5 industries/ niches for freelancers:

- Business & Industrial (11.15%)
- Health (7.01%)
- Travel & Tourism (6.69%)
- Retailers & General Merchandise (6.37%)
- Real Estate (6.05%)



#### What niches are you specialized in and what type of clients do you work with?

#### **Proximity is key for clients**



Across our survey sample, it's interesting to notice how a few industries seem to dominate.

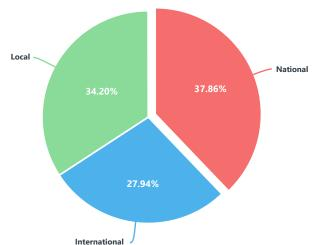
#### Here's the top 3:

- Real estate (20%)
- Travel & Tourism (15%)
- Health/ Home & Garden/ Retailers & General Merchandise/ Vehicles (10% each)

Many other industries such as Arts & Entertainment, Beauty & Personal Care, Computers & Consumer Electronics, Dining & Nightlife, Finance, Food, Hobbies & Leisure, News & Media, Gifts, or Sports & Fitness, got no vote.

When asked about the types of clients they work with, proximity played a crucial role, as most of our respondents (72.06%) said they do SEO for local or national customers. The rest 27.94% said they handle international clients as well.


On average, each respondent said they handle 2.08 types of clients, indicating that most often, marketers have expertise in promoting more than one type of business.



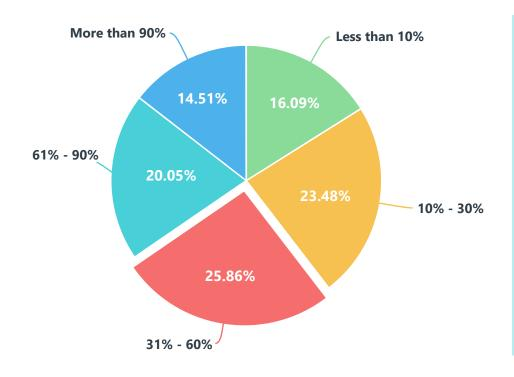




# **BUSINESS MODEL**



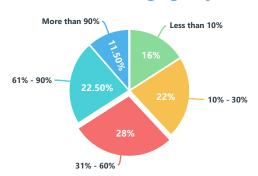
# What percentage of your business is SEO?



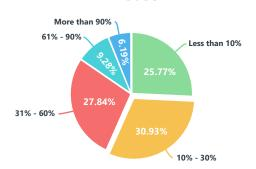
The numbers vary substantially among the three respondent categories:

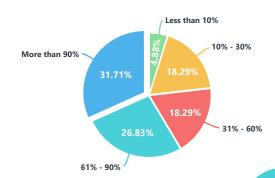
- Freelancers for 3 in 5 professionals their business is SEO, in which they invest more than 60% of their resources.
- In-house almost 85% spend less than 60% of their time on SEO.
- Agencies percentages are rather evenly distributed when it comes to SEO resources allocation.

#### **Marketing agency**



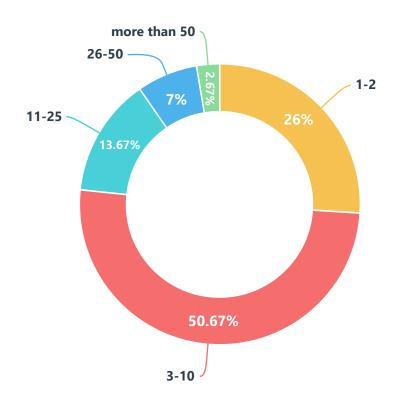
#### In-house



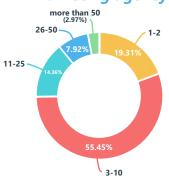




# How many people work in your team / department?

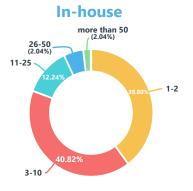


**Marketing agency** 



On average, marketing teams seem to be mostly composed of 3-10 professionals. However, at a closer look, the patterns change:

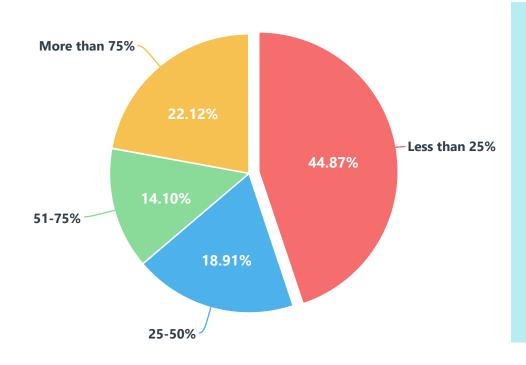
- Agencies in most cases, the "typical" team consists of 3-10 members (55.45% of respondents).
- In-house 2 types of teams: 1-2 members (39.80%) and 3-10 members (40.82%).







# How many team members are involved in SEO?



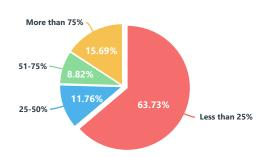
When it comes to SEO tasks, human resource allocation inside marketing teams is different for agencies than for in-house teams:

- For most in-house teams (63.7%), SEO tasks involve less than 25% of their team members, while only 15.69% say 75% of their team does SEO.
- For agencies, in 58.1% of cases, SEO tasks draw in less than 50% of team members, while for the rest of 41.9% it's the majority of team members that's involved in SEO tasks (more than 75%).

#### **Marketing agency**

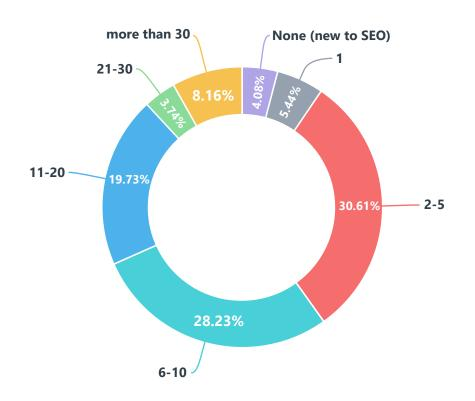


#### In-house





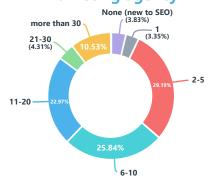
# How many clients do you personally handle each month?

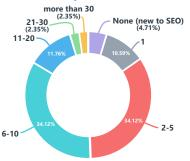


The feedback provided on this question indicates that most marketers (both agency and freelance) rarely deal with more than 20 clients per month. However, a much lower percentage of freelancers (11.76%) handles up to 20 clients, whereas agencies (23%) can take on the workload.

- Agencies 55% of respondents stated that they personally handle 2-10 clients each month.
- Freelancers 68.24% of respondents handle about 2-10 of clients each month.


#### **Marketing agency**



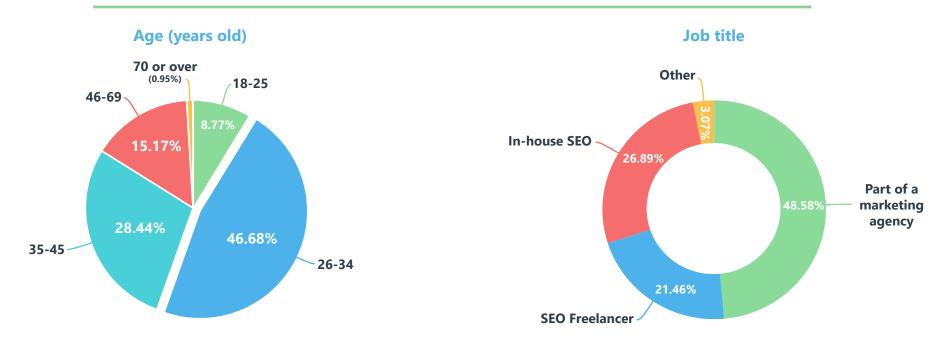




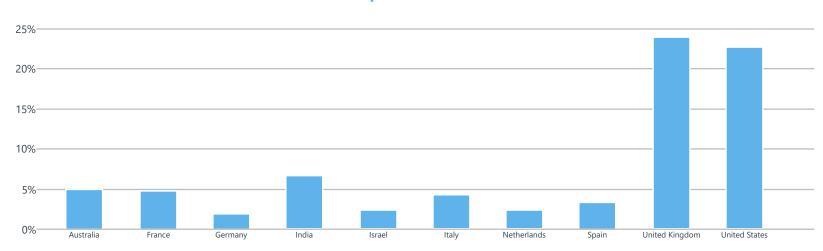
# **DEMOGRAPHICS**



# Where our data sample comes from



**Top 10 countries** 






# **About Advanced Web Ranking**

Advanced Web Ranking was born back in 2002 and it soon became a powerful online rank tracker suitable for both Digital Agencies and In-house SEOs. Nowadays it is being used by more than 20.000 companies worldwide.

#### **Authors:**









Lia Boangiu



Alina Stancioiu

Get in touch with us using the channels below:





Thank you!

Fi y in